



PODCAST LABS

Studio Brochure

Podcast Labs at FOUNDRY Poole

What's inside? —

03	Podcast
09	Content
13	Studio ru
14	Where to
15	How to k

ast Studio


nt Creation Studio

- o rules
- e to find us
- o book



Podcast Studio

Record your podcast like a pro in our intimate and beautifully designed studio.



Room Spec —



Acoustically treated studio room with double steel studio doors, acoustic wood panelling to 3 walls, acoustic carpet and a black acoustic ceiling.



Custom high CRI, dimmable video lighting in ceiling, air conditioning and heat exchange fresh air ventilation system. Armchair seating for 3 in-person guests, desk seating for 2 in person guests at the recording desk.



Colour changing LED light bar and picture shelving for branding and customising the look of the studio.



E PODCAST LABS

In person set-up for 3 people —




The dedicated podcast studio can be set for up to 3 people recording in person in armchairs, with wall mounted microphones connected to the RODEcaster Pro 2 recording deck.



Flexible NATO rail mounting points for cameras and phones around the room.



All studio cabling is managed in wall to keep videos clean of trailing wires.



Up to 2 people recording with remote guests



The dedicated podcast studio is also set for up to 2 people recording with remote guests. 2 desk chairs, iMac for DAW & remote connections with webcam, video lightbar, microphones and recording deck.

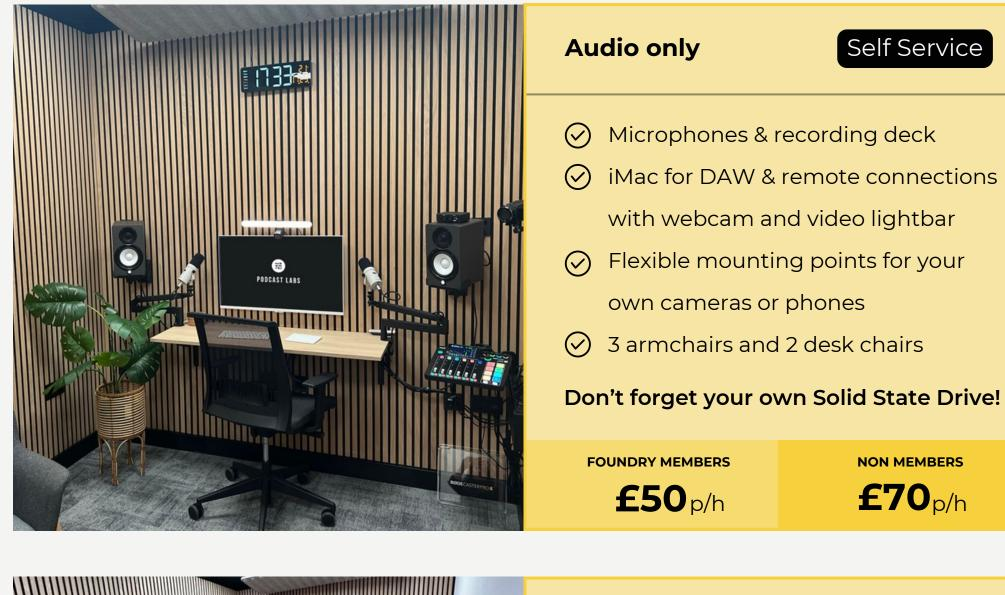


Choose your package —

The studio is permanently set up with all audio equipment included. You can add video camera hire to your booking or bring your own and use the mounts provided.

Non-member bookings include a FOUNDRY lounge day pass.










Equipment Spec

The studio is equipped with a RODECASTER Pro 2 recording deck, 3 Universal Audio SD-1 microphones, Noiseless cabling, M1 iMac for remote recording and DAW, RODE NTH-100 headphones, and individual seat volume controls.



be able to use the studio

Storage media must be brought with you for your recording session.

The studio mixer records directly to your drive so that we maintain data compliance and you leave immediately with your files (no transfer time). This should be a USB-C Solid State Drive with a minimum readwrite speed of 150 MB/S as recommended for RODECASTER Pro 2. We record a stereo back-up file continuously to provide some fail-safe but this is not accessible by studio users, unless requested in the case of file loss.

SD Card Requirements

If you're bringing your own SD Cards for video please note the following recommendations:

- Full size SDXC cards
- 128GB
- Should be at least U3 class10.

We use and recommend Sandisk Extreme Pro USH-1 cards.

Don't forget to bring a Solid State Drive or you won't

We recommend drives by **Sandisk** and **Samsung** USB-C SSD's.

Content Creation Studio

The perfect playground for your creative endeavours.



Room Spec —



Our Content Creation Studio is a 400 sqft flexible studio space, to suit a range of creative projects from video, photography, production, and podcasting.



The studio is an acoustically treated space with built-in high CRI video light panels but comes as a blank canvas. There is a cabinet of "heavy equipment" for use by all which includes 8 wheeled acoustic panels, 3 tripods, 2 wheeled light stands, Multi surface reflector and work bench/trolley. One wall has a fitted photo backdrop roller and another a 85" TV with Apple TV and Logitech conference bar.



Our sister company AV Locker has an extensive range of specialist audio & video equipment to hire which can be made available in the studio on your arrival.



A flexible space for you to make your own —

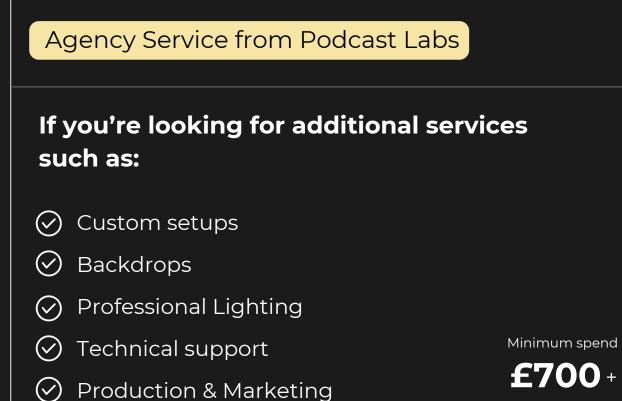
We offer different packages based on your needs. Either hire the content creation studios empty or level up your content game with our audio and video equipment hire.

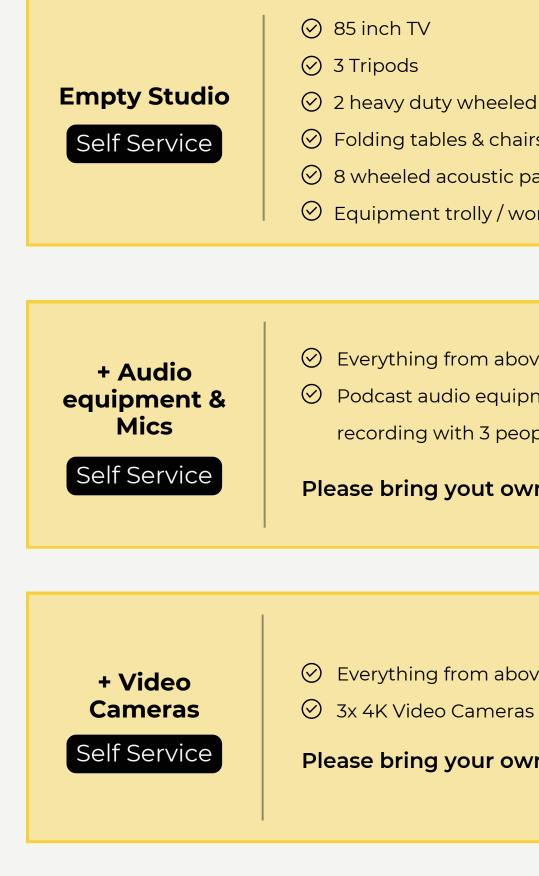


Choose your package —

We've made it easy for you to choose a package based on your needs. You can hire the space as a blank canvas or with additional hire equipment.

Non-member bookings include a FOUNDRY lounge day pass





- ⊘ 2 heavy duty wheeled Light stands
- Ø Folding tables & chairs
- Ø 8 wheeled acoustic panels
- \bigcirc Equipment trolly / work bench

FOUNDRY MEMBERS

£50 p/h

NON MEMBERS



 \bigcirc Everything from above

O Podcast audio equipment for

recording with 3 people

Please bring yout own Solid State Drive!

FOUNDRY MEMBERS

£80 p/h

NON MEMBERS



Severything from above

Please bring your own SD Cards!

FOUNDRY MEMBERS

£130 p/h

NON MEMBERS

£150 p/h



Studio Rules —



Induction

You will have to register and complete an induction to use the studios, this will ensure that you are familiar with the equipment, booking process, studio rules and requirements and other facilities and services available.



Time Keeping

Please keep to your allocated slot and ensure you arrive ontime. You will be charged for the additional time if your booking runs over and the time is available, however if there is another booking you will be asked to end your session.



Storage Media

Storage media must be brought with you for your recording session - if you do not provide this an additional £25 per storage card will be added for use of our storage media, if available and files transfered within 48 hours.



Self Managed

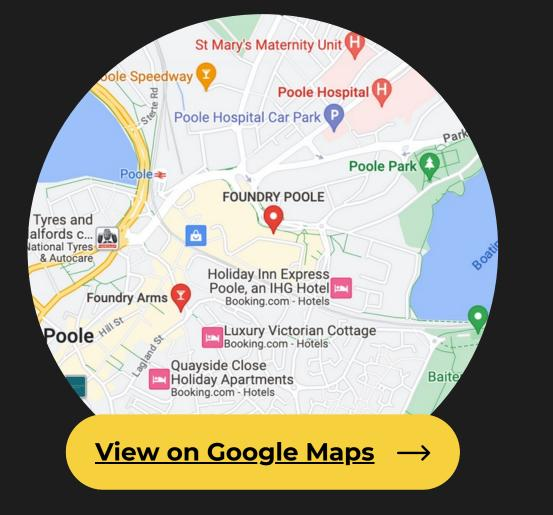
Staff will greet you at reception and show you the facilities if you haven't been to Podcast Labs or FOUNDRY before. The studios are for self managed sessions so there won't be technical support on hand unless arranged separately.



No animals or children under 16 are allowed in the studios (except registered medical assistance dogs)



Where to find us?




10, Dolphin Centre, 1st and 2nd Floors Brownsea House, Poole BH15 1SP

at the top on the right.

Head into the FOUNDRY **Reception area** and a member of the team will greet you and your guests.

There is a private entrance from the loading area if you have any high-profiled guests who do not want to walk through a public shopping centre.



We're located at FOUNDRY Poole - head to Poole Dolphin **Centre**, and on the escalator by the bus station, you'll find us



Getting to Podcast Labs at FOUNDRY —

By Train

3 min (0.1 mi) from Poole Train Station via Falkland Square.

As you leave the station go directly under the road bridge and through the big building with the sign for Falkland Square. Once you're in the square you'll see the Dolphin Shopping Centre, head in and up to find us.

By Car

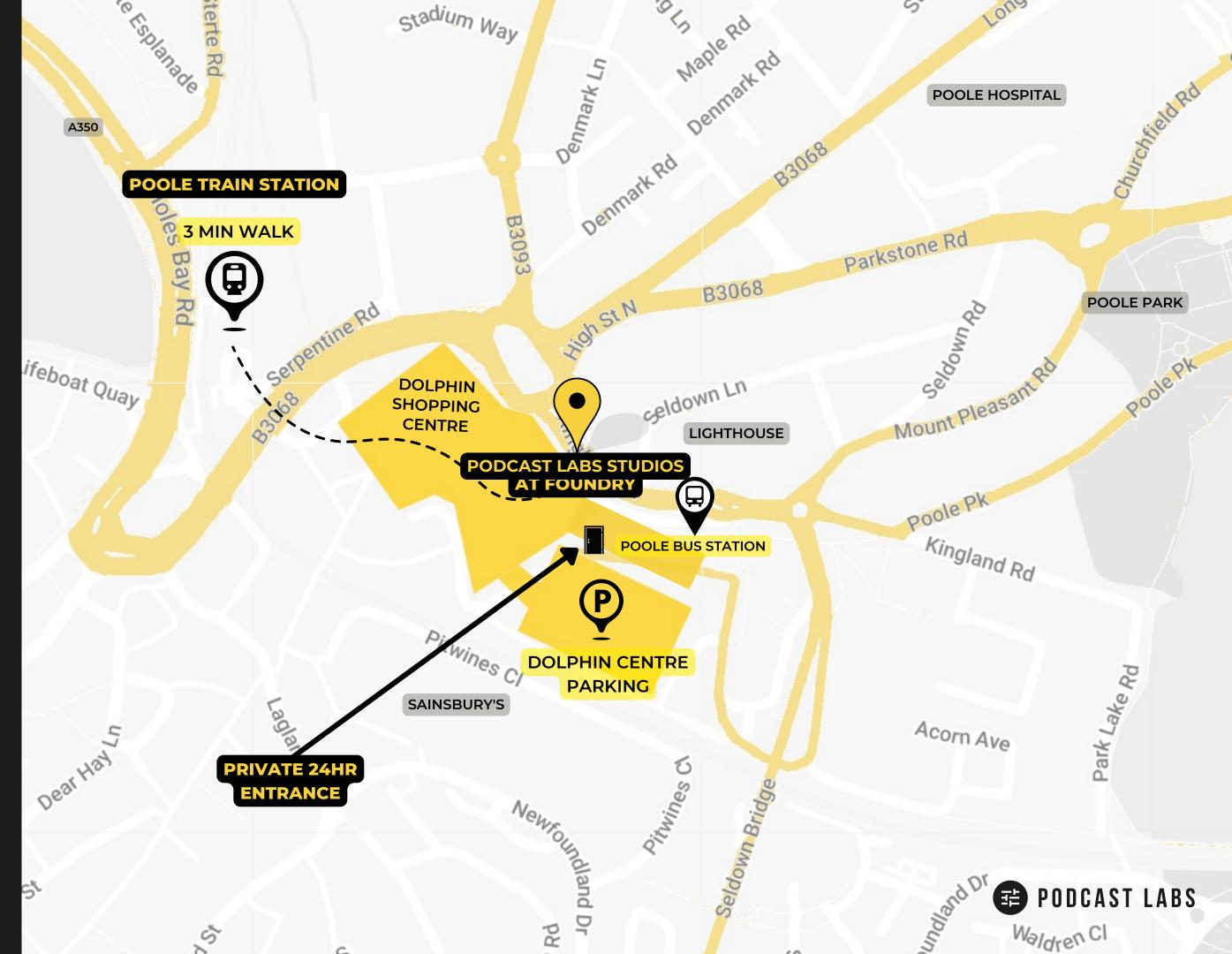
Follow the signs to the Town Centre and then, once you're there, follow signs to the Dolphin Centre Car Park.

Postcode is: BH15 1TA

It's a multi-storey car park with a footbridge that joins directly to the Dolphin Centre.

By Bus

Any bus to the Poole Bus Station will get you right below our studios, take the lift or stairs to the 1st Floor and you'll appear at our entrance.



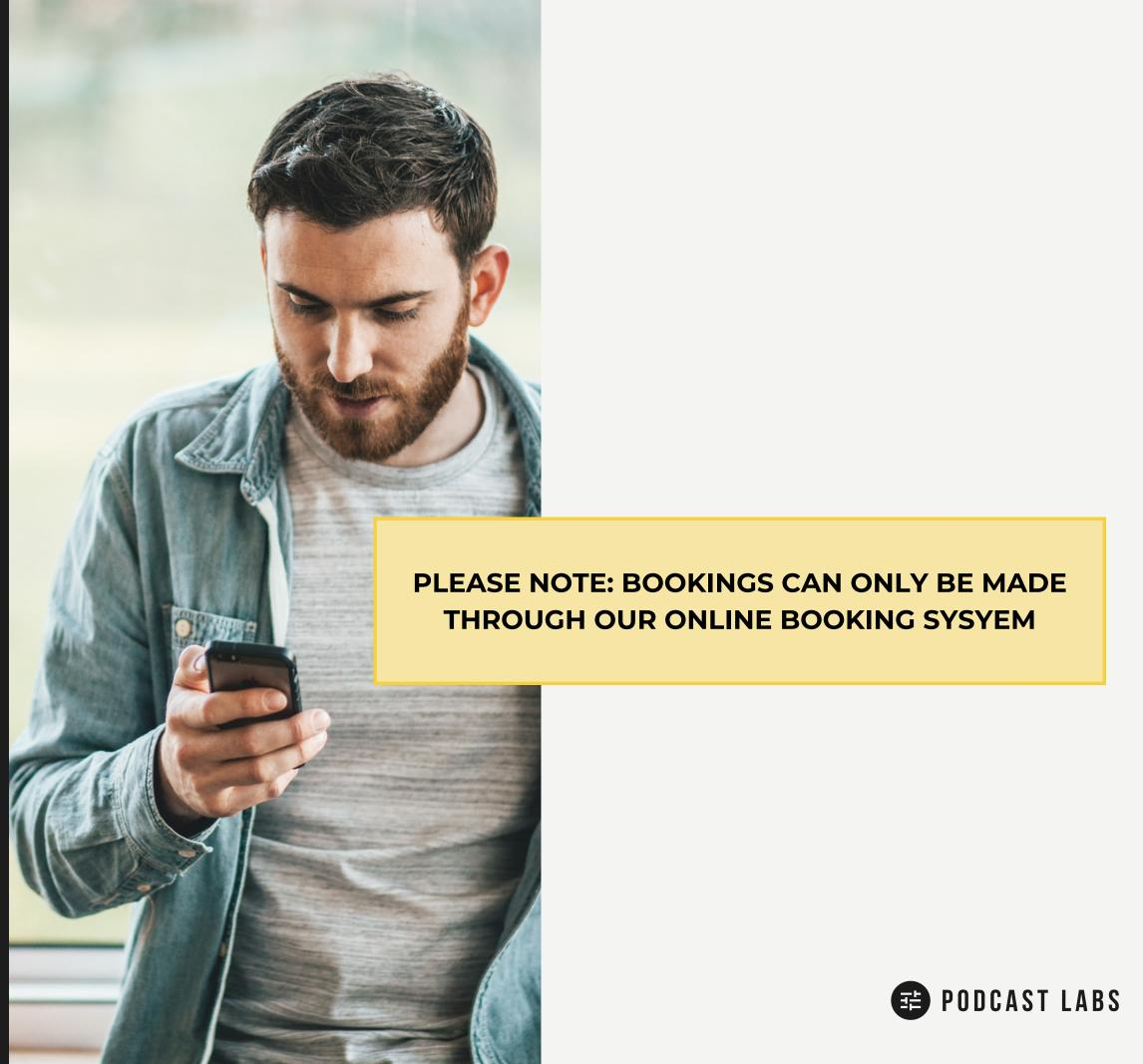
How to book —

You will have your own log-in to see studio availability, book and pay for sessions online.

You can book up to 3 months in advance, If you want to book further, or reserve a regular slot, contact us by email to arrange this for you > studios@podcastlabs.co.uk

Please bookmark this page and keep it safe for you to access when booking new guests.

BOOK NOW



Thank you

